livoli

A simple, highly effective, affordable stage edge lighting solution. "Because performer safety matters!"

P

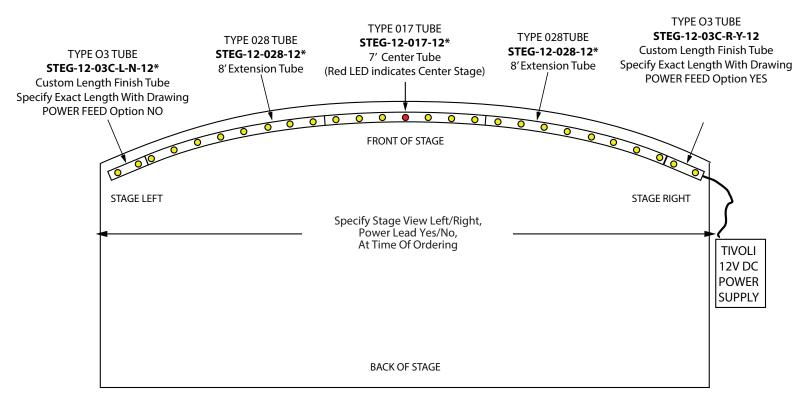
Ę





StageEdge [™] Layout Diagram

Note: Proper orientation of the Finish Tube (03) is necessary for correct power feed delivery. Please reference the diagram below for Stage Left or Stage Right orientation. In addition, At time of ordering, exact measurements of each left and right Finish Tube (03) are necessary to complete your ordered run and should be included with your notes. See page (4) for details.

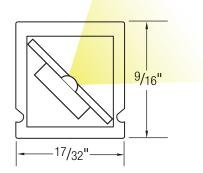


* Tube may be curved to a maximum radius of 20'.

StageEdge Angled Stage Marker is an LED assist light that creates marker indication for direct view from stage only.

Features

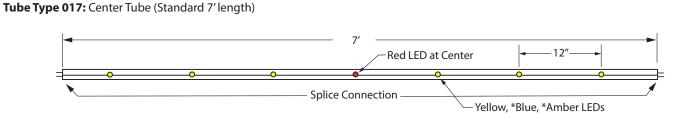
- For venue stage floors recess flush mounted
- Designed to support the roll-over weight of a Grand Piano when flush mounted
- TT1010 rectangular (1/2" x 9/16") clear polycarbonate tubing in 3 sizes: Center, Extension and Finish
- Smooth full range dimming capability with commercially available MLV (magnetic low voltage) dimmers.



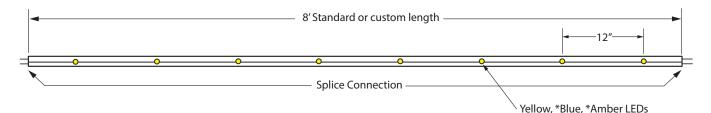




StageEdge[™] Center & Extension Tube

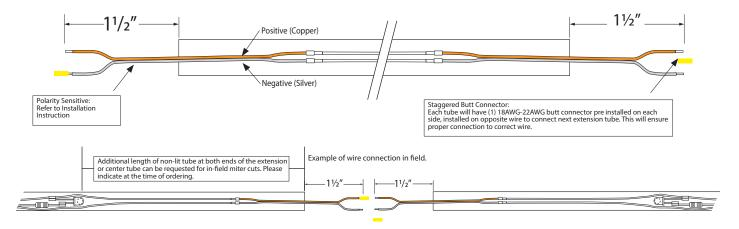


Tube Type 028/048/000/001: Extension Tube (Standard 8' length or custom length with 000 or 001)




Lead Wire - Center & Extension Tube (Included)

1.5" Lead Wires are attached to both ends of the tube with 18AWG-22AWG butt connectors (see below)

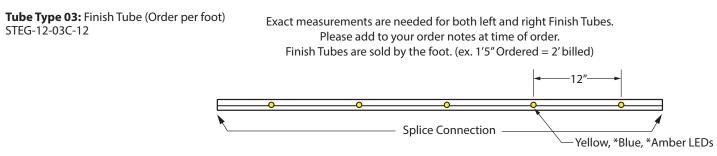


Ordering Information - Center & Extension Tube





StageEdge[™] Finish Tube

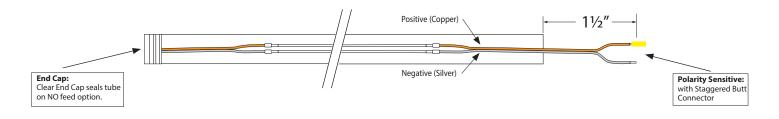


Lead Wire - Finish Tube (Included)

Finish Tube 03C: Two power feed options

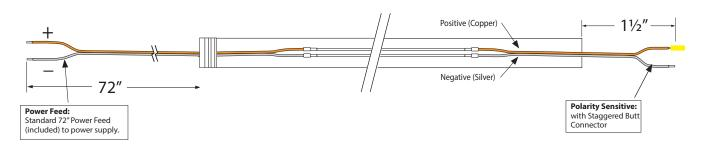


1.5" lead to connect to Extension Tube With Opposite side fitted with End Cap Finish.

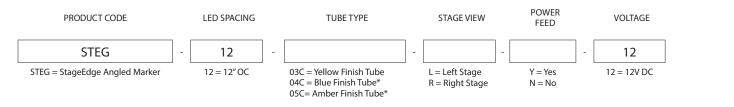


Power Feed = Yes

1.5" standard lead to connect to Extension Tube With Opposite side fitted with 72" length Power feed (included).



Ordering Information - Finish Tube



*Consult factory lead time

Mounting Accessories



DBL-TP Tubing double sided tape ¼"W X 180'



ADH-MB-75AM-10 Extrusion adhesive, 10.1 oz tubes, sold individually. 30 per case.

Specification Data

Electrical Data					
Input Voltage	12V DC				
Dimming Option	MLV/ELV/0-10V/DMX				
Power Supply	Class 2				
Power Consumption	0.22W per/LED				

Physical	
LED Package	0.36mm Narrow-View LED
LED O.C.	12″
Viewing Angle	40°
Environment	Dry Location Only
Maximum Run Length	80' (80 LEDs per continuous run)
Radius Bend	20'

Performance	
Certification	ETL Listed
Warranty	5 Years

Recommended Power Supplies

ADUL - NON DIMMING

DESCRIPTION	CAT NO	APPLICATION	PRIMARY VOLTAGE	SECONDARY VOLTAGE	CIRCUIT BREAKERS	MAX LOAD	CIRCUIT CAPACITY
	ADUL-80-1-5-12-D	Indoor / Damp	100-277V AC 50/60 HZ	12V DC	1	60W	5A
ADUL Series	ADUL-150-2-5-12-D				2	2x60W	2x5A
Class 2 Transformer	ADUL-240-3-5-12-D				3	3x60W	3x5A
	ADUL-320-4-5-12-D				4	4x60W	4x5A

ADUL - 0-10V DIMMING

DESCRIPTION	CAT NO	APPLICATION	PRIMARY VOLTAGE	SECONDARY VOLTAGE	CIRCUIT BREAKERS	MAX LOAD	CIRCUIT CAPACITY
ADUL Series Class 2 Transformer	ADUL-80-1-5-12-DOT	Indoor / Damp	100-277V AC 50/60 HZ	12V DC	1	60W	5A
	ADUL-150-2-5-12-DOT				2	2x60W	2x5A
	ADUL-240-3-5-12-DOT				3	3x60W	3x5A
	ADUL-320-4-5-12-DOT				4	4x60W	4x5A

ADUL - DMX SINGLE ADDRESS

DESCRIPTION	CAT NO	APPLICATION	PRIMARY VOLTAGE	SECONDARY VOLTAGE	CIRCUIT BREAKERS	MAX LOAD	CIRCUIT CAPACITY
	ADUL-80-1-5-12-DIN	Indoor / Damp	100-277V AC 50/60 HZ	12V DC	1	60W	5A
ADUL Series Class 2 Transformer	ADUL-150-2-5-12-DIN				2	2x60W	2x5A
	ADUL-240-3-5-12-DIN				3	3x60W	3x5A

ADUL - DMX MULTI ADDRESS

DESCRIPTION	CAT NO	APPLICATION	PRIMARY VOLTAGE	SECONDARY VOLTAGE	CIRCUIT BREAKERS	MAX LOAD	CIRCUIT CAPACITY
	ADUL-150-2-5-12-DIN-2	Indoor / Damp	100-277V AC 50/60 HZ	12V DC	2	2x60W	2x5A
ADUL Series Class 2 Transformer	ADUL-240-3-5-12-DIN-3				3	3x60W	3x5A
	ADUL-320-4-5-12-DIN-4				4	4x60W	4x5A

INFINITY - MLV / ELV / 0-10V / PWM / TRIAC

DESCRIPTION	CAT NO	APPLICATION	PRIMARY VOLTAGE	SECONDARY VOLTAGE	CIRCUIT BREAKERS	MAX LOAD	MIN LOAD	CIRCUIT CAPACITY
	INF-J-30-1-2.5-12		100 - 277V AC		1	30W	3W	2.5A
Infinity Series Class 2 Transformer	INF-J-60-1-5-12	Indoor /			1	60W	6W	5A
	INF-J-180-3-5-12	Outdoor		100 - 277V AC	12V DC -	3	3x60W	3x6W
	INF-J-300-5-5-12				5	5x60W	5x6W	5x5A

Recommended Dimmers

DIMMING - 0-10V

DESCRIPTION	CAT NO	APPLICATION	INPUT VOLTAGE	OUTPUT VOLTAGE	MAX LOAD
0-10V Dimmer	DIM-LD-010	Indoor	12V/24V DC	12V/24V DC	30 mA max. output (sink only)

DIMMING - MLV

DESCRIPTION	CAT NO	APPLICATION	INPUT VOLTAGE	OUTPUT VOLTAGE	MAX LOAD
	N-600	Indoor	120V AC	120V AC	450W
	N-1000				800W
	N-1500				1200W
MLV Dimmer	D-600				450W
	M-600				450W
	M-1000				800W

DIMMING - ELV

DESCRIPTION	CAT NO	APPLICATION	INPUT VOLTAGE	OUTPUT VOLTAGE	MAX LOAD
ELV Dimmer	ME-600	Indeer	1201/ AC	120V AC	450W
	DE-300	Indoor	120V AC		300W

DMX IN-WALL CONTROLLER



TVOQ-1-WH White



TVOQ-10-XX-7 XX = BK (Black), WH (White)



TVOQ-2-BK Black